

Decent working conditions in global supply chains.

SLCP For Beginners Training Introductory training for Tier 2, 3, home textiles, hard goods and other sectors

Bangladesh May 2024





What will you learn today?

- ✓ What SLCP is and how it's Converged Assessment Framework works
- How SLCP is different from an audit
- How manufacturers and brands have benefitted from implementing SLCP
- Which brands are accepting SLCP data
- How to learn more and get started with SLCP



Presentation



Guest speakers



Coffee break



Quizzes



Room for questions









Meet the SLCP team and guest speakers!



Urtty MajumderBangladesh Associate



Lottie Watkinson
Business Development
Manager



Abdullah Al Muktadir Deputy Manager



Md. Sohel Mia Chief Executive Officer









What is SLCP?

SLCP is a multi-stakeholder initiative to reduce audit fatigue and improve working conditions.



Implements the Converged Assessment Framework (CAF) to collect & verify social compliance data.




SLCP verified data is owned by the facility and can be shared with all business partners.



Replaces the need for repetitive audits and frees up resources for improvement programs.

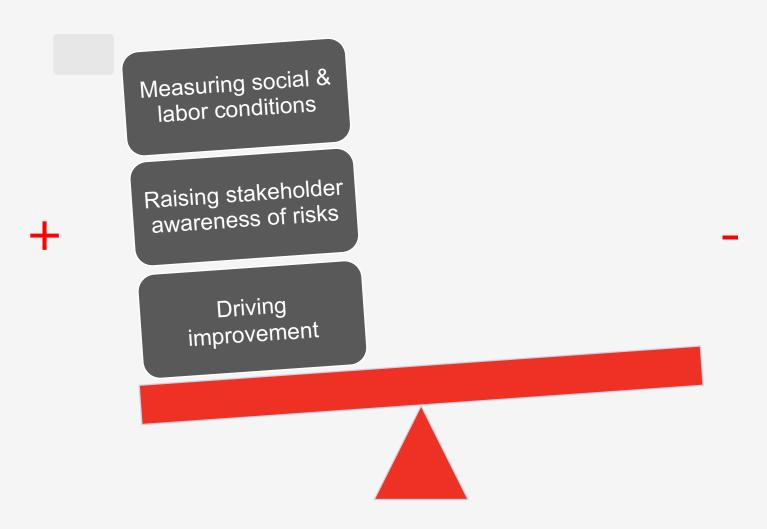


Provides credible data that supports endusers to meet due diligence requirements





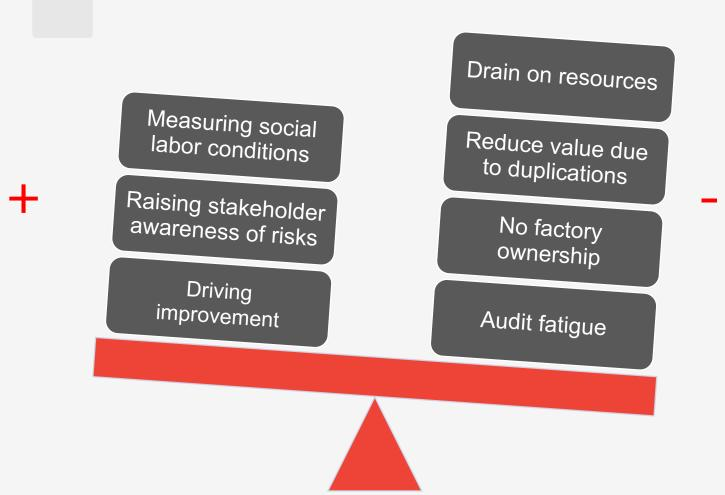
Why did we start with social audits?







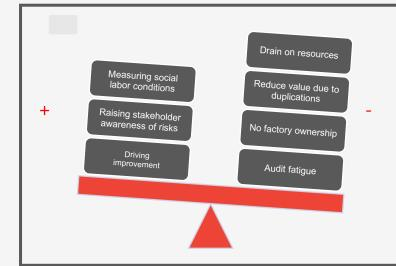
What is the current value of social audits?







How SLCP was formed



In 2015, a group of 33 brands, manufacturers, and other key stakeholders came together to jointly tackle the growing problem of audit fatigue in the apparel and footwear sector. In 2019 SLCP assessments became fully operational.

We, signatories to this Statement, recognize that the proliferation of differing codes, audits, protocols and approaches are hampering the improvement of social and labour performance within global supply chain. We believe that there is both a need and an opportunity for collaboration. Our common goal is to drive opportunities for harmonization and convergence in social auditing, as a means to improve social performance in global supply chains. We call on others to join us.

Public Statement – Amsterdam, 21st October 2015





SLCP Assessment vs Social Audits

Typical Social Audit

SLCP Assessment & Verification

The **brand/s own** the audit report

The **facility owns** the verified assessment report and controls the data's sharing

Facility is **inspected** by an auditor

Facility completes a **self assessment** which is then **verified** by a Verifier

Social compliance pass or fail results are reported

Social and labor data is collected without any pass/fail judgement

The facility is **subject** to an audit process

The facility is an active participant through the self asessment and verification





SLCP Worldwide

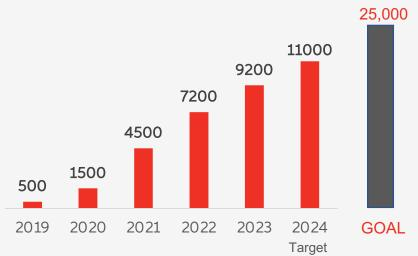
SLCP is available in 62 countries/regions.



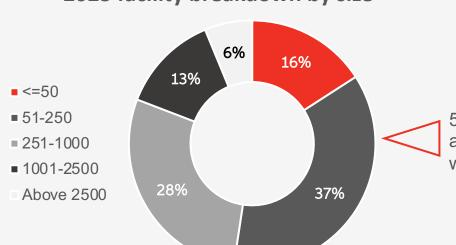


SLCP growth

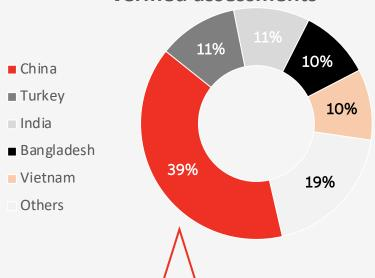
Growth in verified assessments



2023 facility breakdown by size



2023 country breakdown of verified assessments



SLCP usage is becoming more worldwide. New users in India and Bangladesh account for this diversification in 2023.

53% of all verified assessments in 2023 were completed by SMEs.





Multi-stakeholder collaboration

SLCP is a signatory-driven multistakeholder initiative.

SLCP signatories have made a public commitment to SLCP's vision and mission, and to implementing SLCP in their own organization and supply chain.

You can find the full list of signatories here.

266 Signatories – May 2024

58 Brands | Retailers | Agents

45 Manufacturers

12 Industrial Associations

28 MSIs | Standard Holders | Civil Society

105 Audit Firms

15 Consultancies | Service **Providers**

2 National Governments





🏋 Widespread acceptance of SLCP data

85 brands, retailers, and standard holders including:

(See website for full list)







Widespread use of SLCP by manufacturers

Over 13,000 facilities have created an account on Gateway and started the SLCP assessment process, including from the manufacturers below:

























































































For an overview of individual facilities participating in the SLCP assessment process, view the public facility list.









SLCP in Bangladesh



Verifier Capacity in Bangladesh



20 Active Verifier Bodies



106 Active Verifiers

2020 ■2021 **■**2022 **■**2023



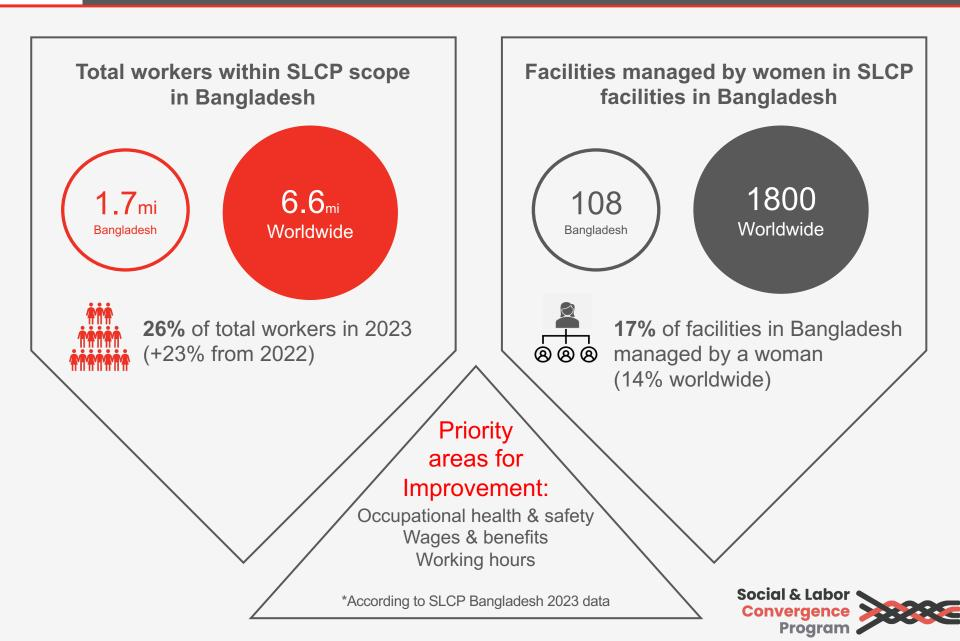
Training in Bangladesh

17 Training Bodies 129 Trainers





Bangladesh Latest Data Insights





SLCP & Better Work

SLCP and Better Work collaborate in Bangladesh!



Better Work and SLCP are on common ground in promoting credible and actionable data that is shared between a broad range of industry actors to act upon, including governments and workers' and employers' organizations.

- ✓ Better Work and SLCP have collaborated on the development of Step 1 of the Data Collection Tool (since CAF v1.4), the Law Overlays and introduction of the Tool in Better Work countries.
- ✓ Better Work uses the question set in Step 1 of the Data Collection Tool for their factory assessments.
- ✓ If a facility wishes, the data from their Better Work assessment can be shared with the SLCP Gateway.





Requirements for Better Work factories

It is possible for Better Work enrolled factories to share data from the Better Work compliance assessment with brands via the SLCP Gateway if the following steps are taken:



Register on the **SLCP Gateway**

Link from your Better Work profile to the SLCP Gateway.

You must make the connection before you start your BW assessment!



Complete the right Step for your selfassessment

Many brands require a Step 2 or Step 3 selfassessment.

You cannot change to another Step later, so make sure you choose the right one!



Your BW assessment is automatically shared with the SLCP Gateway

In your SLCP Gateway profile, you can choose which SLCP Accredited Hosts to share your data to.

You can share your Better Work data with SLCP brands. You do not need to complete an additional SLCP assessment!









Three stages of the SLCP assessment process

Facility fills in the Data Collection
Tool, either alone (self-assessment) or with help (joint-assessment)

Data Collection

Verification

Facility selects a
Verifier Body who
assigns a Verifier
to do the
verification of the
collected data

Facility reviews
the verified data
and can then
share the verified
assessment
report with
business partners

Data Sharing





The self/joint-assessment process

Why does the SLCP process start with a self/joint-assessment?

- ✓ Promote facility ownership of SLCP process and data
- ✓ Understand your own factory's working conditions for informed conversations with business partners
- ✓ Lay a strong foundation for improvement plans

During the self/joint-assessment you need to:

Prepare

Choose which Tool Step you want to

Gather people and documents from different departments

Assess

Choose an Accredited Host (AH) platform to fill in the Tool

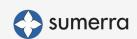
Complete all Tool questions and submit online

Ensure verification within 2 months of submitting your facility's data online





Who you will meet during the SLCP assessment process



Verification
Oversight
Organization
(VOO)

Responsible for ensuring integrity of SLCP verification & quality of verified assessment. Manages VB + Verifier selection process and executes Quality Assurance activities.



Verifier Body (VB)

Approved by the VOO to put forward candidate Verifiers and manage approved Verifiers.



Verifier

Approved by the VOO to conduct SLCP verifications.



Gateway

SLCP central database, securely stores all SLCP verified data on a UN server. Also, digitally connects all players.



Accredited Host (AH)

Existing platforms that allow facilities to upload SLCP data, have it verified and then share it.



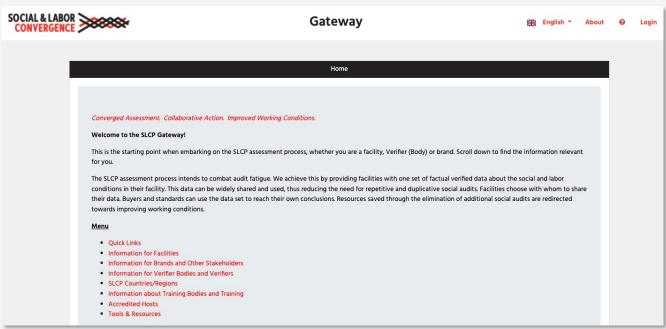


What is the Gateway?

The Gateway is where all SLCP verified data is stored, and the starting point when beginning the SLCP assessment process. It is free to use, and the homepage is also a directory to lots of useful information.

Why did we develop the Gateway?

- ✓ Securely store your data on a UN server
- ✓ Share your verified data with your business partners, e.g. brands
- ✓ Connect you with other SLCP users, i.e. Verifier Bodies, Verifiers, Accredited Hosts











Data Collection Tool steps and sections

STEP 1	STEP 2	STEP 3
FACILITY PROFILE	FACILITY PROFILE	FACILITY PROFILE
RECRUITMENT & HIRING	RECRUITMENT & HIRING	RECRUITMENT & HIRING
WORKING HOURS	WORKING HOURS	WORKING HOURS
WAGE & BENEFITS	WAGE & BENEFITS	WAGE & BENEFITS
WORKER TREATMENT	WORKER TREATMENT	WORKER TREATMENT
WORKER INVOLVEMENT	WORKER INVOLVEMENT	WORKER INVOLVEMENT
HEALTH & SAFETY	HEALTH & SAFETY	HEALTH & SAFETY
TERMINATION	TERMINATION	TERMINATION
	MANAGEMENT SYSTEMS	MANAGEMENT SYSTEMS
		ABOVE AND BEYOND

Step 1 = Essential key social & labor compliance questions, mostly connected to International Labor Standards (ILS) and **National Labor Laws (NLL)**

Step 2 = Progressive focuses on management systems and questions that are additional/supportive social & labor compliance questions but less critical. These questions are often found in social industry and certification standards.

Step 3 = Advanced questions that go above and beyond social responsibility, and seek to elevate workplace well-being and community **impact**

Select Step 1, Step 2 or Step 3 (where Step 2 includes Step 1 scope, Step 3 includes Step 1 and 2 scopes).





Objective data

The Data Collection Tool collects objective data. Meaning, question answers reflect the actual working conditions in your facility.

- X SLCP verification does not apply performance judgments or prescribed follow-up actions
- ✓ SLCP only identifies compliance against national labor law and international labor standards

There is no...

- X Scoring or ranking
- X Benchmarking against other initiatives
- X Ensuring compliance against certification schemes or company CoC
- X Providing remediation efforts

This makes SLCP compatible with all compliance and certification programs.

Users can use the data to come to their own conclusions and proceed with any applicable corrective action, remediation efforts or capacity/ capability building.





TEA BREAK!





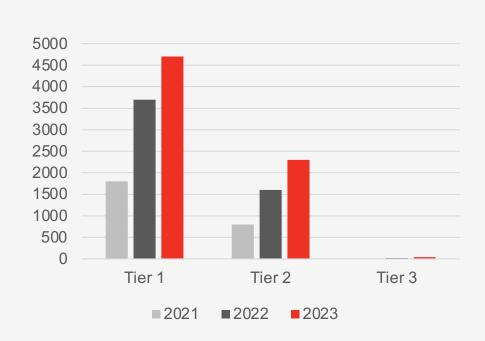


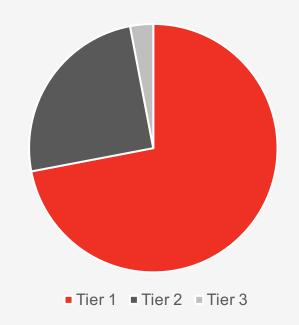


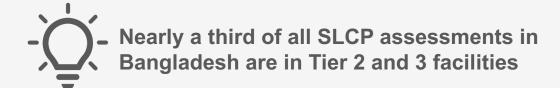
SLCP: Not just a T1 Apparel Tool

Global Growth of SLCP assessments at different Tiers













SLCP in other sectors

SLCP is globally applicable and is being used in many different facility types and industry sectors











Examples include: sporting equipment, home textiles, luggage, homewares, hard goods, cosmetics, jewellery













SLCP & Associated Costs

Services	Facilities	Brands	Verifier Bodies
SLCP Gateway Profile	Free	N/A	\$200 per Verifier annually to SLCP (Access Fee: charged at end of successful Verifier application & exam)
SLCP online training (e-learning)	Free	Free	Free
Access to Data Collection Tool on Accredited Host (AH)	Small fee to AH may apply.	N/A	Free
Verification	Fee to be paid to Verifier Body (comparable to audit fee).		\$300 Verification Upcharge Fee to SLCP.
To access verified assessment reports via AH	N/A	AH membership/ service fee.	N/A





Benefits from adopting SLCP



Share your data with 85 brands & organizations publicly committed to accepting SLCP assessments



87% of signatories use the CAF instead of proprietary tools



2.54 average shares per assessment (BW assessments shared 2.9 times)



Suitable for most industry sectors and production sites



Can be used at all tiers of the supply chain.



Supports Human Rights Due Diligence requirements



65% of facilities reported reduced staff time devoted to auditing



Potential of 26 million USD unlocked through global use of the CAF

Statistics based on 2023 data

*According to respondents to the Better Buying Purchasing Practices Index 2023



Need to know: US & EU Legislation

Upcoming human rights legislation that may affect your customers and therefore your facility



United States

California Transparency Supply Chain Act, 2010

UFLPA, 2022

Fashion Sustainability and Social Accountability Act, SEC requirements proposed

New York Fashion Act (expected)



European Union

UK Modern Slavery Act. 2015

Germany Due Diligence Supply Chain Act, 2023

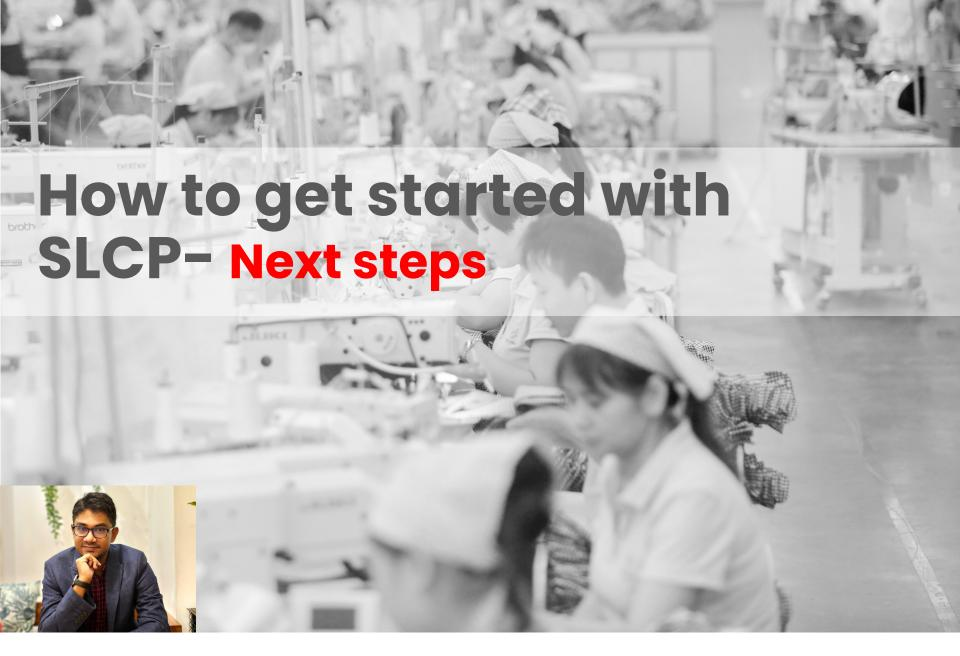
EU Corporate Sustainability Due Diligence Directive, 2024

EU Forced Labor Regulation (expected)



- ✓ SLCP's CAF can support stakeholders to implement **HRDD**
- ✓ SLCP data is aligned with emerging policy demands









How to get started with SLCP

Steps for a facility to begin their SLCP journey





Learn how to initiate and complete an assessment by reviewing our step-by-step guidance.



Get trained!

- ✓ Watch recordings of training sessions
- ✓ Join an upcoming training hosted by an SLCP approved Training Body.
- ✓ Request a 1-on-1 training session by a qualified TB.
- ✓ Enroll for the elearning training modules.

3



Learn how to prepare for an SLCP assessment and what is expected of facilities.



Stay informed!

- ✓ Access guidance throughout the process through the Facility Guidance and FAQs on the Helpdesk.
- ✓ Subscribe to biweekly newsletters to stay informed on SLCP updates and receive tips on navigating the system.



Support convergence and use this letter template to invite brand partners to accept SLCP data.





Familiarize yourself with SLCP

OP TIPS!

The SLCP process starts with data collection by the facility (Self Assessment). As first steps to familiarize yourself with the process, here are two suggestions:

1. Scan through the tool questions - Download the non-functional tool (excel):

This includes <u>all</u> the tool questions. During an SLCP assessment you would need to complete a lot less questions, because conditionalities are built into the tool. Although there are more than 2000 possible questions, on average a facility completes 742 questions*.

Note: you cannot use this non-functional (excel) tool version for an actual assessment.

2. Test & Play – Download the <u>full functional tool</u> (excel) from an Accredited Host:

This includes <u>all</u> the tool questions and conditionalities. If you decide to participate in SLCP, you can upload this completed tool version to an Accredited Host and start the process.

Note: You would need to register to SLCP's Gateway and register with an Accredited Host in order to download the full functional tool.

However, in general, completing the tool <u>online</u> is recommended as it provides more guidance on how to complete the questions correctly.

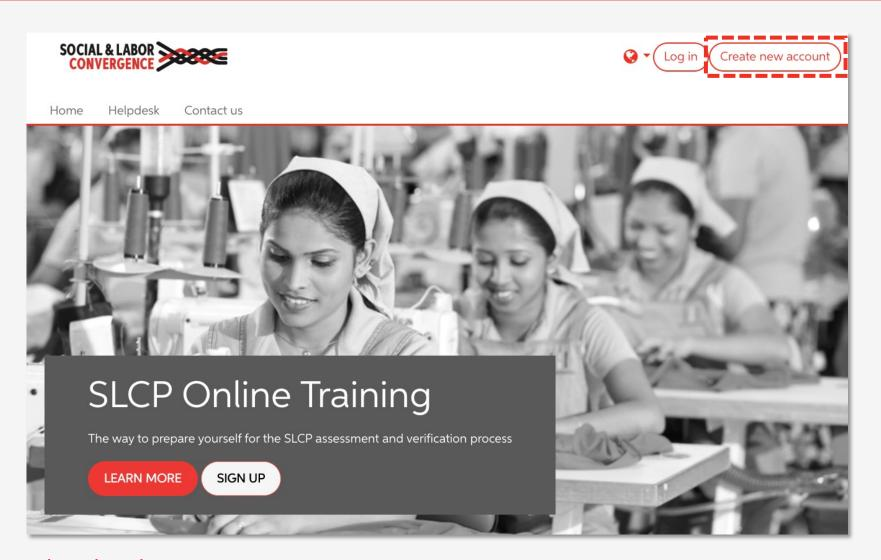


^{*}based on 2023 total assessments





SLCP online training

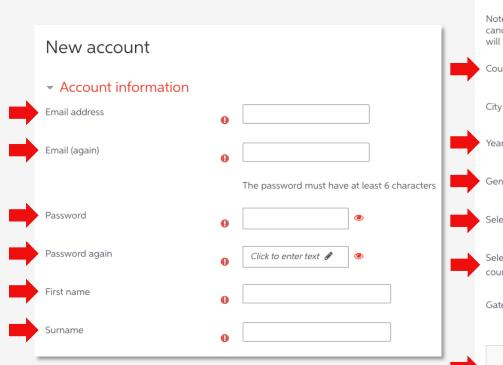


e-learning.slconvergence.org





Create an account



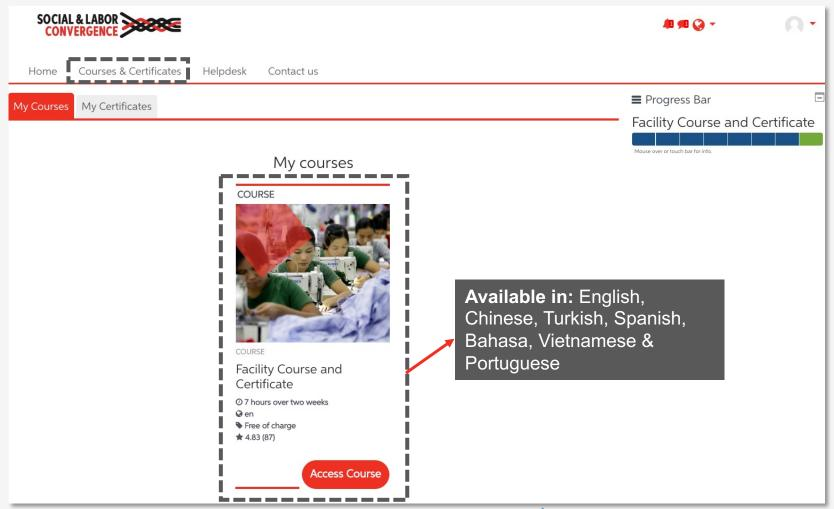
Additional information							
Fill in the following information to be enrolled in the course and language of your choice.							
Note: SLCP/VOO manage enrollment for candidates who meet the criteria for the will be enrolled and gain access to the	e Verifi	er Course and/or Trainer Course					
Country	0	Choose					
City		Choose					
Year of Birth	0	Choose \$					
Gender	0	Choose \$					
Select a course to complete	0	Facility Course \$					
Select a language to complete the course in	0	Choose \$					
Gateway ID							
Security verification							
l'm not a robot							
		Create my new account					







Navigate to the Facility Course and Certificate









Save your certificate!

CERTIFICATE





SLCP acknowledges that

has completed 3 modules (Data Collection Tool, Gateway, Accredited Hosts) of the

Facility Course

The course was delivered by SLCP in partnership with ITC to prepare SLCP system users to successfully navigate the SLCP process and system in order to produce high quality verified data on social and labor conditions.

JANET MENSINK. SLCP EXECUTIVE DIRECTOR



CODE: | PARMA

DATE: October 19, 2021

For more information, verify at: LEARNING.INTRACEN.ORG/VERIFY

You will need to

include your **CODE** in

your Gateway profile.











Getting started: Register on the Gateway





Gateway



English *

About



Only facilities from countries where SLCP operates in can register.

Please complete your registration in English.

	IF YOU ALREADY HAVE AN ACCOUNT					
	Email					
	Password					
	Forgot your password?					
	Login					
=	Are you a facility and new to the Gateway? Click here to create an account.					

https://gateway.slconvergence.org







Fill in your data and "create account"



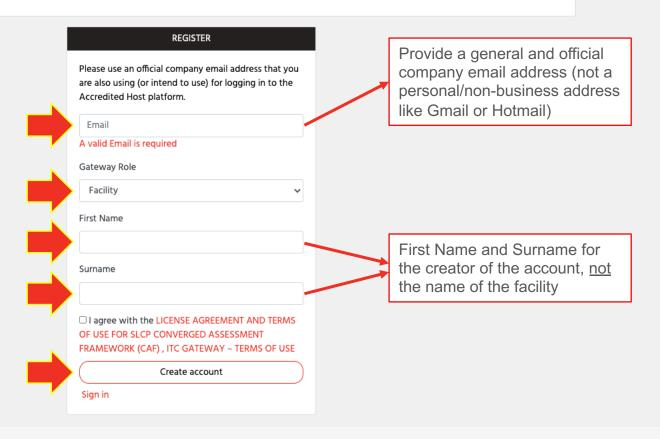
Gateway



Login

Only facilities from countries where SLCP operates in can register.

Please complete your registration in English.









Let the system know you are not a robot



Gateway

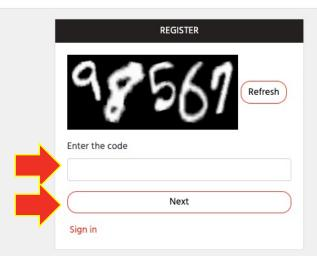
English *

About

Login

Only facilities from countries where SLCP operates in can register.

Please complete your registration in English.

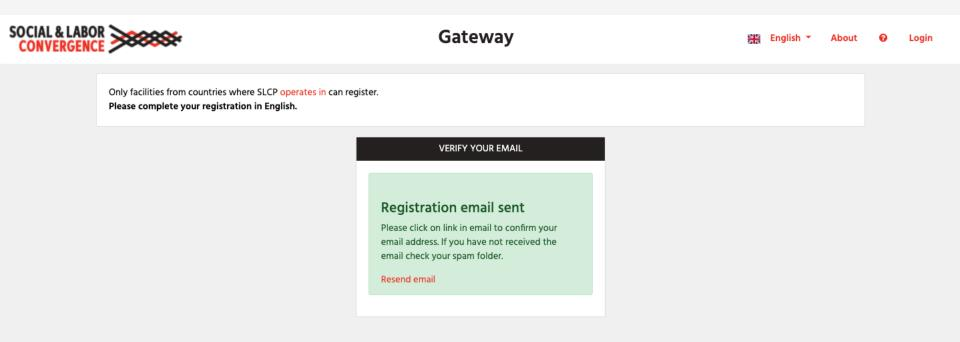








TIP: Check your SPAM folder for validation email if not in INBOX



TIP: include <u>notifications@slcpgateway.sustainabilitymap.org</u> as a "safe" email address.







Click "Confirm" in the registration email to continue registering



notifications@slcpgateway.sustainabilitymap.org

SLCP Gateway Account Registration

To:

Dear User,

Thank you for registering on the SLCP Gateway. Please click the link below to confirm your registration.



Confirm

Regards,

SLCP Support



Contact the <u>SLCP Helpdesk</u> if you did not receive the confirmation email.

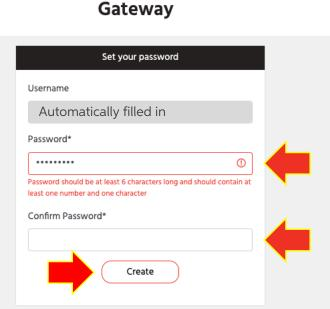






Create a password to access unapproved profile









About

Login



Get your facility profile approved: fill in all fields and request approval



Gateway



English '

bout

•

Logout



Facility

Home

My Profile

Accounts

Get Support

Profile Approval

Your profile application has not been submitted yet. To submit your request, complete the profile information below and press the "Submit for Approval" button.



Submit for Approval

Facility Information

Welcome to your facility profile page. Please add or modify the fields below in English language.

Your facility information

You will receive your Facility ID once your profile has been approved. Please provide your facility profile information on this page, save the changes by clicking the button at the bottom of your profile and then click the Request Approval button at the top of this page.

E-learning completion code

Please provide below CODE from the certificate that you were given after completing the mandatory SLCP facility e-learning course.

If you have not started the e-learning course yet, visit the SLCP e-learning platform.

Facility Name *



Save Changes







Include your e-learning CODE



Gateway



English *



Logout



Facility

Home

My Profile

Accounts

Get Support

Facility Information

Welcome to your facility profile page. Please add or modify the fields below in English language.

Your facility information

You will receive your Facility ID once your profile has been approved. Please provide your facility profile information on t the bottom of your profile and then click the Request Approval button at the top of this page.

Include the CODE from your e-learning certificate

E-learning completion code

Please provide below CODE from the certificate that you were given after completing the mandatory SLCP facility e-learning course. If you have not started the e-learning course yet, visit the SLCP e-learning platform.

Facility Name * International CERTIFICATE Facility Type * SLCP acknowledges that has completed 3 modules (Data Collection Tool, Gateway, Accredited Hosts) of the **Facility Course** The course was delivered by SLCP in partnership with ITC to prepare SLCP system users to successfully navigate the SLCP process and system in order to produce high quality verified data on social and labor conditions.

SLCP EXECUTIVE DIRECTOR

(T), washing, printing, fabric production?

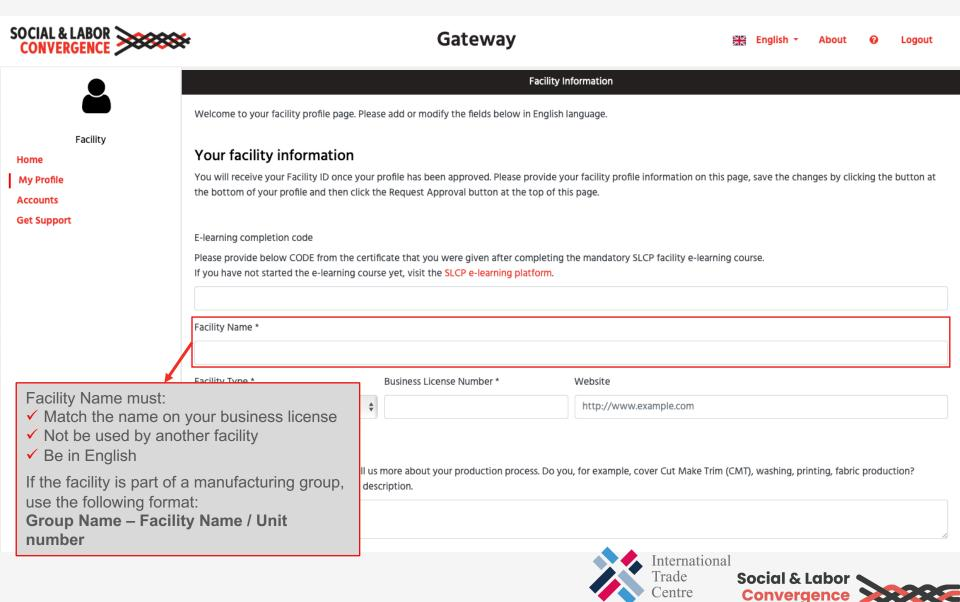


For more information, verify at: LEARNING.INTRACEN.ORG/VERIFY





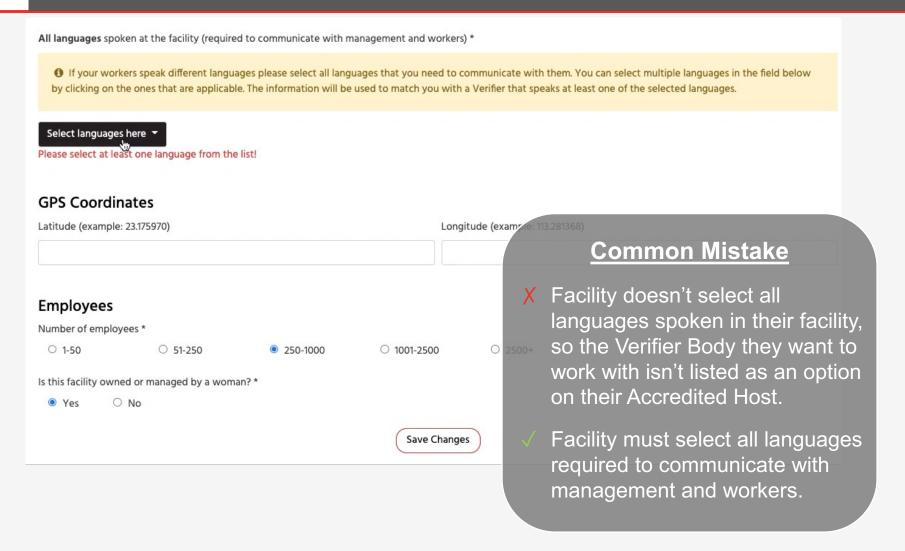
Correctly fill in your facility name



Program



Select all languages spoken in your facility in your Gateway profile







Add your Open Supply Hub (OS Hub) ID



Gateway





Facility

Home

Accounts

Get Support

Profile Approval

Your profile application has not been submitted yet. To submit your request, complete the profile information below and press the "Submit for Approval" button.

Submit for Approval

Facility Information

OAR ID

If you know that your facility is in the Open Apparel Registry then please add your OAR ID here. If you don't know what your OAR ID is then please go to the OAR website and search for your facility (https://openapparel.org).

> Include your OS Hub ID on your Gateway profile to easily identify your facility and connect your profile to your accounts on other platforms.

Visit opensupplyhub.org to find your OS Hub ID and learn more.









Link to your brand partners



Gateway



Logout



Facility

Home

My Profile

Accounts

Get Support

Profile Approval

Your profile application has not been submitted yet. To submit your request, complete the profile information below and press the "Submit for Approval" button.

Submit for Approval

Facility Information

Brands

Please select Brands from the list that you work with.

1 By selecting the brands that you work with, they will be able to see an overview of your assessment progress on their chosen Accredited Host(s), if the Hosts they use have made this option available. This overview includes the status of your assessments and which Accredited Hosts you are using. Brands you select here will not see your final verified assessment data until you share it with them.

Select brands here

Select the brands you work with to alert them that you are participating in the SLCP process and to let them know:

- Which Accredited Host you are using
- Where you are in the assessment process
- When you have verified data to share with them







Link to Sustainability Map in profile



Gateway



Logout



Test Facility Facility

Home

My Profile

Accounts

Accredited Hosts Start your Assessment

Overview of my SLCP Assessments

Get Support

Facility Information

Welcome to your facility profile page. Please add or modify the fields below in English language.

Your facility information

Gateway Facility ID

FA999999

E-learning completion code

Please provide below CODE from the certificate that you were given after completing the mandatory SLCP facility e-learning course.

If you have not started the e-learning course yet, visit the SLCP e-learning platform.

ABC12345

Facility Name *

Test Facility

Sustainability Map network profile

I would like to create a free profile at ITC's Sustainability Map network.

The Sustainability Map platform, operated by the International Trade Centre, allows your company to connect with business partners and chart a path to more sustainable production and trade by better understanding the sustainability initiatives landscape.

production processes in the description.







Some tips when filling in profile information

For a facility's Gateway profile to be approved, the facility's name must be filled in (1) as indicated on your business license and (2) in English. The profile request must also meet the following requirements:

- The facility must not already have a profile in the Gateway (only one profile is allowed per facility)
- The company name must be in the name field (and not an individual's name)
- The individual facility's specific name must be provided (not the group manufacturers' name)
- A general and official company email address must be used (not a personal email address, Gmail, Hotmail etc.)

NOTE: A facility is expected to complete their Gateway profile with their "Elearning completion code" within two weeks of registration. The training can be completed in different languages, i.e. English, Simplified Chinese, Turkish, Spanish and is accessible here: www.slconvergence.org/training.





Approval email from the Gateway



notifications@slcpgateway.sustainabilitymap.org SLCP Gateway Facility Profile Approved

Dear I diamend Circum.

Your SLCP Gateway profile has been approved!

Please share this email with the person(s) who will perform the assessment process. Find below the next steps to complete the SLCP process:

Step 1: You can now login to your Gateway profile and add the required additional information. If you have not yet done so, you will have to update your profile with your e-learning completion CODE within the next two weeks. For more information on how to access and complete the e-learning modules read this FAQ.

Step 2: You can now link with the Accredited Host (AH) of your choice. Your options are: Fair Factories Clearinghouse (FFC) and Higg. You will need your Gateway Facility ID of FA 122727 to link the profiles.

After registering on the Active Accredited Host (and having your profile approved) you can:

Step 3A: Fill in the Data Collection Tool (as a self/joint-assessment) on the AH platform. We strongly recommend directly filling in the online tool on the AH platform as it will save you time.

Step 3B: Alternatively, you can start the offline assessment by downloading the (Excel) Tool from your Accredited Host platform.

Step 4: If you chose to fill in the offline Tool, upload the assessment on the Accredited Host (AH) platform you linked with. You do not need to do this if you chose to fill in the tool online on the AH platform.

NOTES:

- You can invite a colleague to your facility profile on the Gateway; you will find this option in your Gateway menu. You can only invite a colleague (not a customer or other business partner) and do so by filling in his/her name in English and use his/her company email address.
- . We advise that you ask Verifier Bodies (VB) for quotes as soon as possible to allow enough time to schedule a verification. The list of VBs is available online here.
- When you create an account on an Accredited Host system, please use the same e-mail address that you are using on the Gateway.
- Further information on the SLCP process is available online. If you require support, please find information in the FAQ or submit a request on the SLCP Helpdesk.
- · For additional training opportunities, visit the SLCP Helpdesk to view training webinars on the SLCP process and system in English, Chinese and Turkish. Additionally, you can contact an approved Training Body (TB) for individual support or join one of their upcoming training sessions.
- · You may also find this Quick Guide for facilities helpful, in English or Chinese.

Regards,

SLCP Support



Contact the SLCP Helpdesk if you didn't receive the confirmation





After approval you can log back into the Gateway





Gateway

Home

Converged Assessment. Collaborative Action. Improved Working Conditions.

Welcome to the SLCP Gateway!

This is the starting point when embarking on the SLCP assessment process, whether you are a facility, Verifier (Body) or brand. Scroll down to find the information relevant for you.

The SLCP assessment process intends to combat audit fatigue. We achieve this by providing facilities with one set of factual verified data about the social and labor conditions in their facility. This data can be widely shared and used, thus reducing the need for repetitive and duplicative social audits. Facilities choose with whom to share their data. Buyers and standards can use the data set to reach their own conclusions. Resources saved through the elimination of additional social audits are redirected towards improving working conditions.

Menu

- Quick Links
- · Information for Facilities
- Information for Brands and Other Stakeholders
- Information for Verifier Bodies and Verifiers
- SLCP Countries/Regions
- Information about Training Bodies and Training
- Accredited Hosts
- Tools & Resources







You will find more options in your menu



Gateway





Logout



Test Facility Facility

Home

My Profile

Accounts

Accredited Hosts

Start your Assessment

Overview of my SLCP Assessments

Get Support



Home

Welcome to your SLCP account!

The SLCP assessment process starts here, and consists of the following steps:

I. Register on the SLCP e-learning platform, Gateway and Accredited Host

- 1. Register on the e-learning platform and take the Facility Course training on the Data Collection Tool, the Gateway and the Accredited Hosts.
- 2. Create an account on the Gateway. Fill in the e-learning CODE (that you will receive after completing the online Facility Course) to complete your profile on the Gateway.
- 3. Create an account on the relevant Accredited Host. To set-up an account on an Accredited Host you need the Facility ID number from the Gateway.

II. Go through the SLCP assessment process

- 1. Perform self/joint-assessment either online through the Accredited Host or offline through the Excel file.
- 2. Upload the Excel file to the Accredited Host platform (if offline version used) and review, complete and revise the data according to the Accredited Host's data validation process to ensure the quality of self-/joint-assessment.
- 3. Upload any documentation for Verifier offsite review or Verifier information prior to on-site verification.

III. Go through the SLCP verification process

1. Contact Verifier Bodies (VB) via telephone or e-mail for quotes. The list of VB contact details can be found here. When an agreement is reached, select the VB on the Accredited Host and request verification.







You are now included on the public Facilities page on the Gateway!



Gateway

N 2

Enalish 3

About

Login

Facilities

Welcome to SLCP's public list of facilities who are participating in the SLCP process! To increase transparency and enhance SLCP adoption, all facilities registered on the Gateway are published here. Only basic profile information and assessment status information is shared. Contact the facility to access their verified assessment data.

Download the list as an XLS file

Search by Gateway ID, Facility name, location...

Gateway ID OAR	RID	Facility name	Location	Status of the most recent assessment (Assessment start date)	Accredited Hosts
FA1000010		Masco Exports Ltd	Bangladesh, Dhaka, Narsingdi, 1603	Verification in Progress (09/2021)	Higg Co / Sustainable Apparel Coalition
FA1000152		Nantong Shenghe Industry Co., Ltd	China, Jiangsu, Nantong, 226003	Verification Finalized (05/2021)	Higg Co / Sustainable Apparel Coalition
FA100021		Hi-tech Polyace Biobaed fiber co., Ltd.	China, Jiangsu, liyang	Verification Completed (09/2021)	Higg Co / Sustainable Apparel Coalition

https://gateway.slconvergence.org/facilities







There are 3 ways to share your data

Direct from Gateway



Send a link that takes the end-user directly to PDF and xls files of the Verified Assessment Report (VRF).

Via Active Accredited Host

worldly

Send Verified Assessment Reports to the end-user from an Accredited Host platform. To Brand or Passive **Accredited Hosts**



Send Verified Assessment Reports directly to your brand partner's system.

Note: Facilities can only share a final Verified Assessment Report with end users, not simply self/joint-assessment data.











Encourage your customers to accept SLCP data

Educate your customers and buyers about SLCP with available resources and avoid unnecessary audits. Count on us to support you!



Use template letter to offer your verified data to business partners



Provide basic information on SLCP (SLCP <u>website</u>, introduction webinars)



Share how other brands benefitted from SLCP (brand <u>acceptance list</u>, <u>case studies</u>, signatory support <u>video</u>)

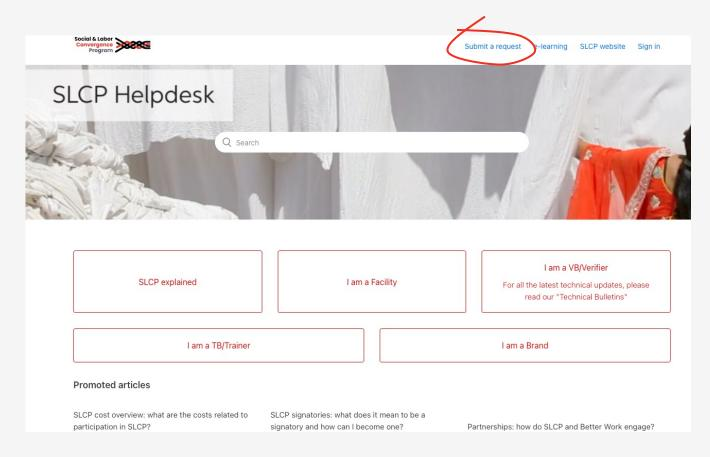


Put us in contact with your clients to convince them





If you are ever lost...



www.slconvergence.org/helpdesk



Ceren Karpuz



Han Nguyen



Jessica Jia



Reshma KT



Sevinc **Aktas Ilgun**



Urtty Majumder





QUESTIONS?



THANK YOU!

