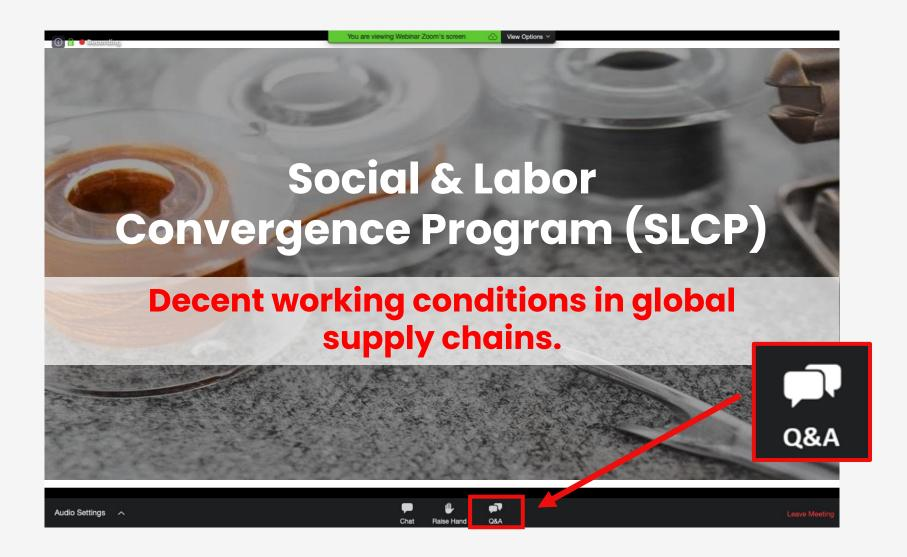




Welcome to today's webinar!







What will you learn today?

- Which brands are accepting SLCP data
- How to implement WE Tech and the benefits for facilities
- How to best prepare for an SLCP assessment
- Tips for filling in the Data Collection Tool
- Important updates from CAF v1.6
- How to avoid common mistakes when filling in the Tool







Guest speakers



Quizzes



Room for questions









Meet the speakers



Davina Reid-Phillips Customer Success Senior Manager



Elizabeth Otten Training Manager



Reshma KT Support Associate India



Sevinc Aktas Ilgun Support Manager





Meet the speakers



Krishna Sahu Program Manager – SLCP & Higg FEM & Lead Trainer



Rochak Jain Senior Partnerships Associate



Liyanage **Deputy General** Manager Compliance & Social Sustainability



TC Vijayakumar Specialist Supply Chain Sustainability





POLL









What is SLCP?

SLCP is a multi-stakeholder initiative to reduce audit fatigue and improve working conditions.



Implements the Converged Assessment Framework (CAF) to collect & verify social compliance data.




SLCP verified data is owned by the facility and can be shared with all business partners.



Replaces the need for repetitive audits and frees up resources for improvement programs.



Provides credible data that supports endusers to meet due diligence requirements





Three stages of the SLCP assessment process

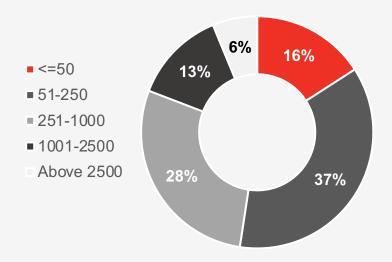






2023 facility data

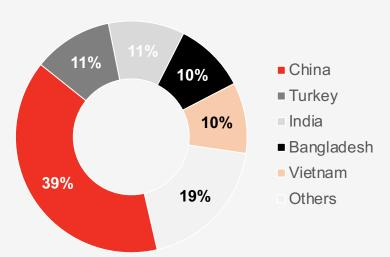
2023 facility breakdown by size



SLCP usage is becoming more worldwide. New users in India and Bangladesh account for this diversification in 2023.

52% of all verified assessments in 2023 completed by SMEs.

2023 country breakdown of verified assessments

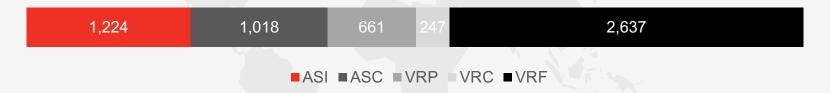




Growth in verified assessments



2024 Facilities in the SLCP Process

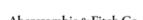






85+ brands & standard holders accept SLCP data

For more details, including which countries and tiers brands & standard holders accept SLCP data from, please see the full list on our website.



















































H&M Group







KOMAR LOOMSTATE

KappAhl

























₹ARANDA

















































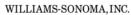






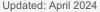














Benefits from adopting SLCP

Facilities have experienced...



Reduction in time and money spent on audits; reduction in audit fatigue



Wide acceptance of SLCP expedites onboarding with new business partners



Ownership of high-quality data and control over how it is shared



Identification of key issues which helps to better plan systematic and sustainable improvements.

What have you experienced? Contact us with your success story!





Objective data

The Data Collection Tool collects objective data. Meaning, question answers reflect the actual working conditions in your facility.

- X SLCP verification does not apply performance judgments or prescribed follow-up actions
- ✓ SLCP only identifies compliance against national labor law and international labor standards

There is no...

- X Scoring or ranking
- X Benchmarking against other initiatives
- X Ensuring compliance against certification schemes or company CoC
- X Providing remediation efforts

This makes SLCP compatible with all compliance and certification programs.

Users can use the data to come to their own conclusions and proceed with any applicable corrective action, remediation efforts or capacity/ capability building.





Tool Steps and data points

| STEP 1 | STEP 2 | STEP 3 | |
|-----------------------|-----------------------|-----------------------|--|
| FACILITY PROFILE | FACILITY PROFILE | FACILITY PROFILE | |
| RECRUITMENT & HIRING | RECRUITMENT & HIRING | RECRUITMENT & HIRING | |
| WORKING HOURS | WORKING HOURS | WORKING HOURS | |
| WAGE & BENEFITS | WAGE & BENEFITS | WAGE & BENEFITS | |
| WORKER TREATMENT | WORKER TREATMENT | WORKER TREATMENT | |
| WORKER INVOLVEMENT | WORKER INVOLVEMENT | WORKER INVOLVEMENT | |
| HEALTH & SAFETY | HEALTH & SAFETY | HEALTH & SAFETY | |
| TERMINATION | TERMINATION | TERMINATION | |
| | MANAGEMENT SYSTEMS | MANAGEMENT SYSTEMS | |
| | | ABOVE AND | |

Step 1 = Essential key social & labor compliance questions, mostly connected to International Labor Standards (ILS) and **National Labor Laws (NLL)**

Step 2 = Progressive focuses on management systems and questions that are additional/supportive social & labor compliance questions but less critical. These questions are often found in social industry and certification standards.

Step 3 = Advanced questions that go above and beyond social responsibility, and seek to elevate workplace well-being and community impact

Selection Step 1, Step 2 or Step 3 (where Step 2 includes Step 1 scope, Step 3 includes Step 1 and 2 scopes).





Decide which Step to select



Legal compliance: Step 1 assesses your compliance with International Labor Standards (ILS) and National Labor Laws (NLL).



Size: If your facility is of smaller size (e.g., less than 500 workers) and you have few buyers, Step 1 may be the most appropriate choice for you.



Buyer relationships: Know what your buyers need. Many want at least Step 2 data that includes questions that are often found in social industry standards or Codes of Conduct. We have a list of Steps required by SLCP accepting brands and retailers on our website.



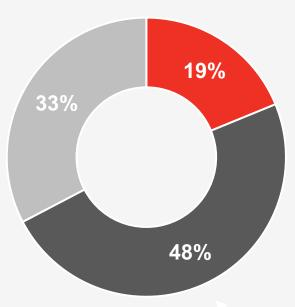
Ambition level: If you want to include everything related to your social performance (including e.g., worker well-being and community programs), choose Step 3.





2023 Step Selection





2020-2023 Step Selection

| | Step 1 | Step 2 | Step 3 |
|------|--------|--------|--------|
| 2020 | 25% | 48% | 27% |
| 2021 | 19% | 59% | 22% |
| 2022 | 22% | 52% | 26% |
| 2023 | 19% | 48% | 33% |

Most facilities choose to complete Step 2 in the Tool





Self vs. joint-assessment

Why does the SLCP process start with a self/joint-assessment?

- ✓ Promote facility ownership of SLCP process and data
- ✓ Understand your own facility's working conditions for informed conversations with business partners
- ✓ Lay a strong foundation for improvement plans

Self-assessment:

When the facility fills in the Data Collection Tool on their own.

NOTE: The report can still be classified as a self-assessment if you reach out to a business partner to ask a few questions and/or get some clarification.

Joint-assessment:

When an external organization is contracted (paid or unpaid) by the facility to assist in completing the Data Collection Tool. The organization might help with:

- ✓ Advising on how to answer questions
- ✓ Reviewing the report
- ✓ Preparing for the verification

Examples of who can help:

- ✓ Verifier Body (VB)*
- ✓ Training Body
- ✓ SLCP signatory brand, agent or civil society organization
- ✓ Social responsibility consultancy



^{*}VB who executes the facility's join-assessment can't be the same as the VB who conducts the facility's verification.



Prepare the required people and documents

The SLCP assessment is based on 12 months* of recent data

People **Documents** Filling in the Tool requires the Filling in the Tool requires the involvement of multiple facility to collect and review various documents. departments and people. ■ Business License ■ Factory manager □ Production Records CSR manager ☐ HR manager ■ Building Permit ■ Finance manager Full Document List[^] available □ Production manager in the Verification Protocol.



^{*}As a new facility, at least three months of data is required to fill in the Tool.

[^]Not all documents will apply to your facility operations.

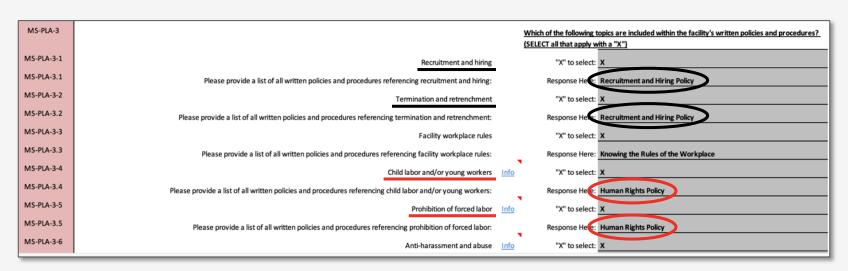


Know your documents



With various documents needed to accurately complete the self/jointassessment process, facilities must know and understand the contents of the documents they attach to their assessment.

For example, the same policy can apply to multiple SLCP management system questions, if that one policy addresses multiple social and labor issues.



Photographs/documents

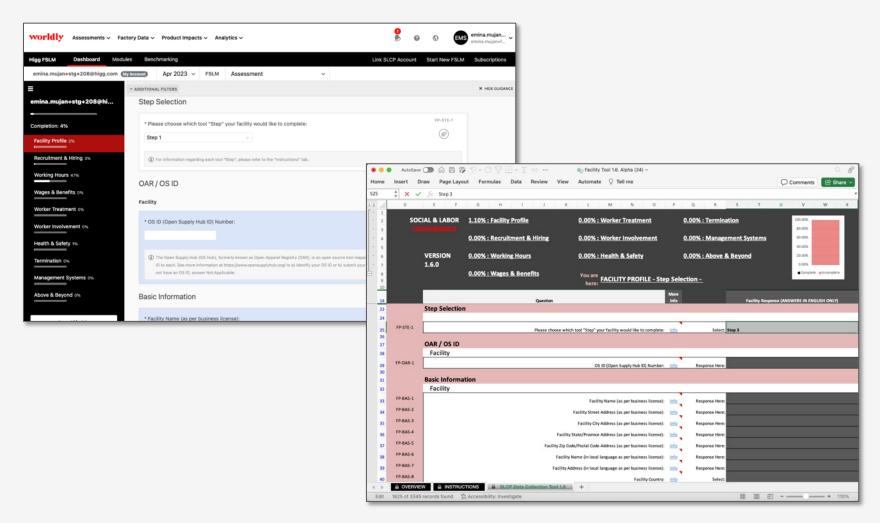
On the AH platform you can attach documents to every question.

All attachments will be part of the final verified assessment that can be shared with your business partner. Do not include confidential information.





Data can be collected online (Accredited Host) and offline (Excel)

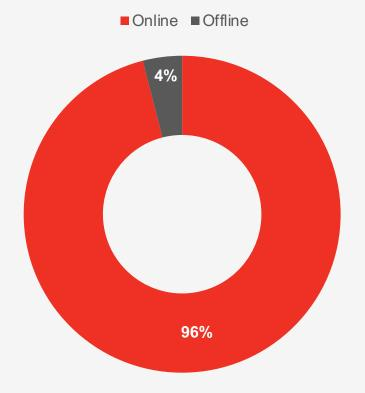






Online vs. offline

2023 Assessment Completion





SLCP recommends filling in the Tool online on an Accredited Host platform.

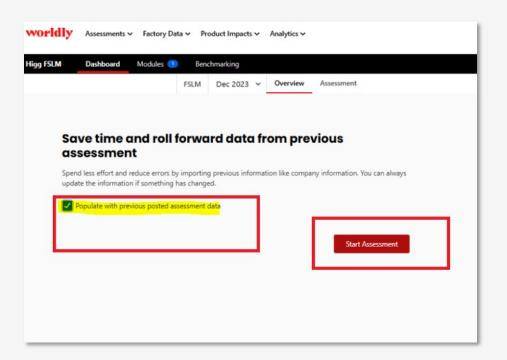
The online Tool better **guides completion** and enforces data collection rules, resulting in less mistakes and greater efficiency.





Worldly's roll forward feature

Save time and roll forward data from your previous assessment on the Worldly platform. The roll forward feature is available for questions that overlap with your last assessment.



Before you start your assessment, you are prompted with the question of whether you want to roll over data from your previous assessment.



You must review all roll forward data to be sure it still reflects your facility's present circumstances.











35+ YEARS OF BUSINESS





#1

EXPORTER OF THE YEAR IN SRI LANKA



SECOND LARGEST RECRUITER IN SRI LANKA

118,000 + EMPLOYEES





"MAS KREEDA a dedicated vertical of MAS Holdings producing revolutionary high-performance sportswear "

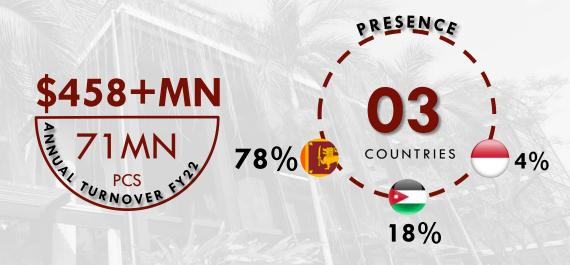
MATERIALS
ENGINEERED
FLAT &
CIRCULAR KNIT
CVC & CVS
FLEECE
BRA CUPS
ELASTICS
HOOK & EYE



APPAREL
BODYWEAR
KNIT
FLEECE
TEE
WOVEN

E.KNIT
CIRCULAR
KNIT
WARP KNIT
FLAT KNIT

BRA



20,000+ Employees

11 Local & Foreign Manufacturing Facilities

MAS KREEDA - SCOPE







Tips for preparation

- 1. Policy Alignment
- 2. Data Gathering Sheet
- 3. Standardize Training Materials
- 4. List of Documents
- 5. Standardize Answer sheet Colour Coded for Common Questions & location specific questions

Proper preparation for your assessment will...

- Save time for everyone involved
- Ensure you reserve enough amount of time and energy for the process
- Better equip you to answer questions related to legal requirements

Benefits of SLCP



1 Assessment for all Customers



It is a self-reflection



It is acting like a guide to align the systems and processes



Section by section – A comprehensive check





What is WE Tech?

Worker Engagement Technology (WE Tech) provides a digital platform for workers to **directly** and **anonymously** report information.



Provides clearer insights into the worker experience

Improves verification of sensitive data (e.g., discrimination)

Increases worker involvement

Contributes to SLCP's aim of reducing audit fatigue and improving social and labor conditions





How does WE Tech work?

WE Tech takes the form of a worker survey via automated pre-recorded calls (i.e., interactive voice response), or via an online survey.

The WE Question Set...

Consists of 20 multiple choice questions related to facility working conditions (e.g., worker satisfaction; discrimination; harassment; forced labor; health and safety; grievance mechanism; wages and benefits).

Intends to complement, not duplicate, the CAF Tool questions.

Can be conducted either onsite at the facility or in the privacy of the worker's personal space (e.g. via mobile phone).



This makes the WE Question Set an effective tool for cross referencing with other documentation to ensure an even more accurate interpretation of facility working conditions.





WE Tech process overview



WE Tech is **mandatory** for full virtual verifications and highly encouraged for all verifications.

Select Service Provider

The facility must select and work with an SLCP approved Service Provider to complete the Worker Engagement (WE) Question Set. The list of approved Service Providers can be found on the Helpdesk.

Conduct WE Tech

- ✓ The WE Tech survey must be done prior to the completion of the self/joint-assessment and start of the required verification.
- ✓ The facility must use an existing worker committee or worker/ trade union. representatives to complete the WE Tech survey.

Review Summary Report

- ✓ The WE Tech Summary Report is generated from the anonymous and aggregated. worker responses; results are shared by the Service Provider with the facility for review.
- ✓ The facility uses the WE Tech Summary Report to inform their self/joint-assessment; keeping in mind worker feedback as they build an improvement plan (as applicable, depending on the results of the survey).





What must the facility do with the WE Tech Summary Report?



Analyze the Summary Report data to identify areas in need of further investigation while completing the SLCP self/joint-assessment.



Provide evidence of how they used the Summary Report data in the self/joint-assessment.

Use the Summary Report data to write up an improvement plan (if applicable).

Upload the WE Tech Summary Report (and improvement plan) as an attachment to question FP-BAS-27.

Note: After the WE Tech Summary Report (and improvement plan) is uploaded (either by the facility of Verifier), anyone who the facility shares their SLCP verified assessment report with will also be able to view the WE Tech results (and improvement plan).





WE Tech-related questions in the Tool

The facility can signify their use of WE Tech by answering several questions under the Facility Profile Section of the Tool.

Question: FP-BAS-27

"Were workers' representatives and/or workers involved in the self/joint-assessment process?"

Question: FP-BAS-27.1

"If yes, which SLCP approved Service Provider was used?"

Question: **FP-BAS-27.2**

"If yes, please enter the unique ID for the project completed with the SLCP approved Service Provider associated with this assessment."

*Facility will receive a unique ID from the SLCP approved Service Provider.

Question: FP-BAS-27.3

"If yes, please describe how workers' representatives and/or workers were involved in the self/joint-assessment process."





Benefits of using WE Tech

Formation of a Worker Engagement Committee can help increase trust between workers and management and build capacity for HRDD.

Enable facility management to better understand important workplace issues not evident from traditional onsite interviews.

When workers feel heard and their concerns are addressed. their productivity and motivation increase, leading to enhanced operational effectiveness and efficiency.

Showcases facility as innovative and responsive to workers' needs.

Brands are keen to use WE Tech thereby strengthening facility/brand relationships.

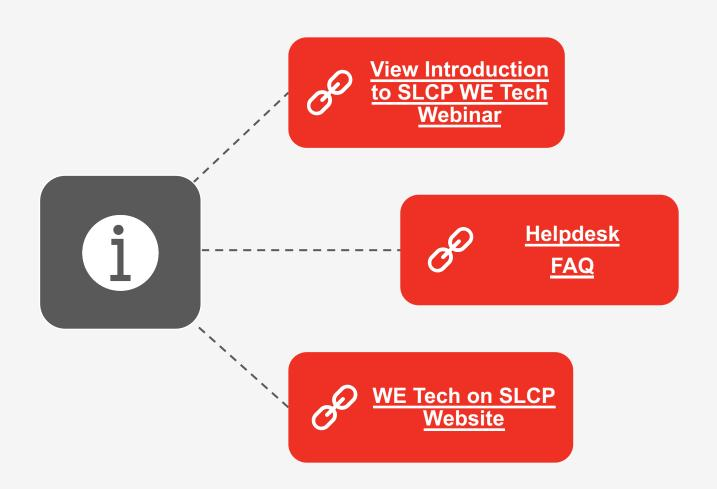
Builds trust, increases productivity, and strengthens business relationships!







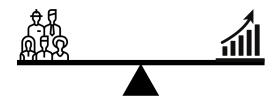
Want to learn more?











Good Business Lab (GBL) is a non-profit, dedicated to improving the lives of lowincome workers everywhere

We believe that creating better conditions for workers is the most sustainable way to transform labor markets and enable all workers to live dignified lives.



Worker wellbeing is good business







Our Focus Areas



Advancing women's economic growth: Enable women to engage in paid work and firms to reach untapped labor



Closing the skill gap: Train workers effectively in the skills they need to thrive at work



Improving work environment: Provide an amicable and more conducive work environment



Building holistic health: Safeguard against stressors to health



Understand the problem through extensive qualitative research and co-design the intervention.

Evaluate the impact of the intervention

Share insights across our platforms through a variety of multimedia content.

Lead businesses to adopt interventions and "productize" learnings to take to market







1

SHAHI

Provided access to their workers and their shop floor to understand issues affecting workers



Provided funding to evaluate the effects of deploying a worker voice tool in an apparel factory



Participated in a panel on worker voice with GBL and our firm partners

GANNI

Endorsed the implementation of our soft skills training program with their suppliers.

We use rigorous research to evaluate the impact of worker well-being programs.



Introducing Inache: a two way, anonymized worker communication tool

 We designed a multilingual, anonymized tool that allows workers to send messages and concerns with ease through their phones.

































Insights from our collaboration with SLCP

- GBL is a member of SLCP Technical Advisory
 Committees (TACs) on Stakeholder Engagement and Country Roll Out
- We are simplifying the policy landscape in collaboration with SLCP. We are also contextualizing upcoming regulations by designing touchpoints with suppliers
- Joint blog with SLCP on 'Enhancing Global Supply Chain Transparency





Join the upcoming webinar co-hosted by GBL and SLCP

Human Rights Due
Diligence: Opportunities
and Impacts for Indian
Suppliers

27th June 2024 1:00pm CET / 4:30pm IST







QUIZ



- 1. What are the three stages of the SLCP assessment process?

 Data collection, verification, data sharing
- 2. Who decides if the facility will conduct a self-assessment or joint-assessment?

The facility

3. SLCP recommends filling in the Tool...

Online on the Accredited Host platform

4. The WE Question Set intends to compliment, not duplicate, the Data Collection Tool questions.

True

5. For facilities using WE Tech, no further action is required after the Summary Report is generated.

False





QUESTIONS?





BREAK







PUMA SLCP JOURNEY

T C VIJAYA KUMAR SA MAY 29, 2024

PUMA'S 2025 SUSTAINABILITY TARGETS



























SDG: United Nations Sustainable Development Goals

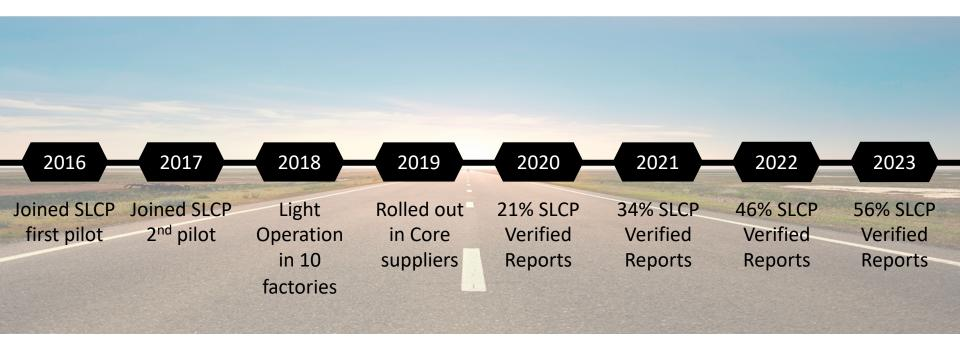
FOREVER BETTER & SUSTAINABILITY

"In an Industry where many suppliers are shared among brands, we cannot do it alone. Therefore, we are working with our industry peers towards harmonizing sustainability standards and join efforts towards implementing good practices to create positive impact"

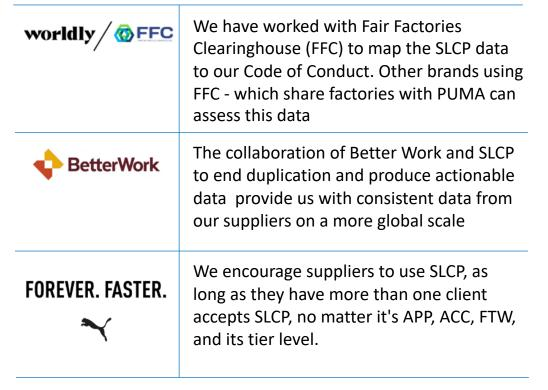


PUMA SLCP JOURNEY





SLCP IN ACTIONS





SLCP BENEFITS TO PUMA

- The extensive nature of the SLCP verified data set has helped to identify issues for remediation
- Onboarding new suppliers can be a significantly faster process if they already have an SLCP verified assessment
- SLCP is an ideal tool for building long-term relationships with suppliers and supporting them to own their social and labor data
- Our suppliers acknowledge the reduced of audits duplication led to some significant savings
- It support possible collaboration among brands on capacity building and remediation, which will avoid duplication of corrective action plans and factory management training.
- Our suppliers get more time to work on the remediation, instead of facing multiple brand audits.





Q&A

FOREVER BETTER







The Tool must be 100% complete to submit on the Accredited Host platform.



Questions must be answered in the **English** language.



Depending on the facility's experience, it will take between a few days and two weeks to fill in the Tool.



Average # of questions answered in 2023



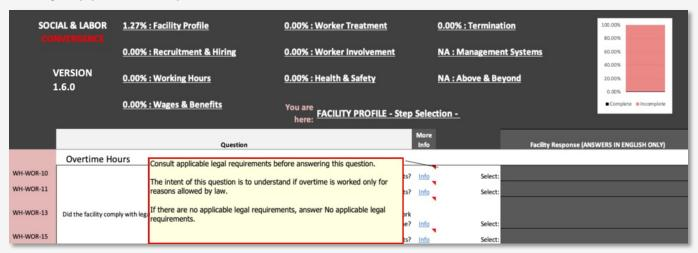
For whichever Step is chosen, the average facility answers less than half of the maximum potential questions when completing the Tool.





Guidance in the Tool

"More Info" provides valuable clarifying information and should be referenced for every applicable question.



Types of explanatory information provided in "More info":

- Calculation methods for measurement or distance questions
- Legal compliance questions
- Distinctions for clarity across similar questions
- Details on types of programs (e.g., financing programs)
- Appropriate answers based on specific scenario (e.g., if the facility provides a weekly rest day, but not for 20 consecutive hours, answer "No")
- Definition/explanation of terms
- The overall intent of the question





Responding correctly in the Tool

The Tool provides prompts to help guide the facility on how to answer the question...

"Select" is a drop down

| | | Facility Response | |
|---------|-----|-------------------|---|
| Select: | | | w |
| | Yes | | |
| | No | | |

"Number Here" requires the facility to enter a number and not text

| | Facility Response |
|--------------|-------------------|
| Number Here: | |

"Date Here" requires YYYY-MM-DD format

| | Facility Response |
|------------|-------------------|
| Date Here: | |

"Response Here" is a free text/narrative box with max. 6,000 characters

| | Facility Response |
|----------------|---------------------|
| | Tourist, the points |
| 1 | |
| | |
| 1 | |
| Danasana Hana | |
| Response Here: | |

> "X" to select is a drop down (if selection does not apply, no action is required)

| | F | |
|---------------------------|---|---|
| | Facility Response | |
| Does the facility follow | any of the following practices related to worker pregnancy? (SELECT | |
| all that apply with a "X" | ') | |
| "X" to select: | | Ţ |
| "X" to select: | X. | |
| "X" to select: | | |
| "X" to select: | | |
| "X" to select: | | |





Conditional questions

At times, a facility response opens a related question that was not visible before.

If the facility selects "No" for RH-CHI-4 (in this example) the next question to answer is RH-CHI-7.

| | | Minimum Age | | | | |
|---|----------|---|--|-------------|--------|--------|
| | RH-CHI-2 | | What is the age of the youngest worker in the facility? | <u>Info</u> | Select | : 18 |
| (| RH-CHI-4 | Were any w | orkers under the legal minimum working age when hired? | <u>Info</u> | Select | . No ▼ |
| | | Remediation | | | | |
| | | Kemediation | | • | | |
| (| RH-CHI-7 | Does the facility have a remediation system in place for when | children (those under the legal minimum working age) are | | | |
| | | | found to be working in the facility? | <u>Info</u> | Select | : No |

However, if the facility answers "Yes" to RH-CHI-4, conditional questions RH-CHI-5 and RH-CHI-6 appear asking for further details.

| | | Minimum Age | | | |
|---|----------|--|-------------|--------------|-----|
| | RH-CHI-2 | What is the age of the youngest worker in the facility? | <u>Info</u> | Select: | 18 |
| | RH-CHI-4 | Were any workers under the legal minimum working age when hired? | <u>Info</u> | Select: | Yes |
| | RH-CHI-5 | How many females are under the applicable legal minimum working age? | | Number Here: | |
| / | RH-CHI-6 | How many males are under the applicable legal minimum working age? | | Number Here: | |

Remember...

- ✓ The Tool may unhide multiple questions at once and they may not always be immediately following the answered question.
- ✓ For example, answers in the Facility Profile section will unhide questions in other sections. This is why filling in the Facility Profile immediately after your Step Selection is important.





Facility Comments

At the end of each section there is an area to describe any concerns or difficulties with questions listed in the section. You can provide information in free text form with a maximum of 6,000 characters. These comments will not be verified.

Complete "Response Here" when:

- You had difficulties applying a specific question to your facility circumstances
- ➤ If a question did not provide the answer choice for you Indicate the specific question number and the details of your concern.

Facility Comments

Please describe any concerns or difficulties with questions listed in this section: Info Response Here:

Follow the "Info" on how to enter your feedback if you make use of the Facility Comments field.





: What are applicable legal requirements?

While the Data Collection Tool does not make judgements about data, it is aligned with international labor standards and national laws.

If a question references the law

- ☐ "in line with legal requirements"
- "in line with legal limits"
- "legally required"

the facility must consult applicable legal requirements to assess the answer to the question.

Tip: "More Info" provides instructions on what to do if there are no applicable legal requirements.

Applicable legal requirements include:

- ✓ The ILO Core Conventions, and other conventions in force in the country
- ✓ Laws and regulations that apply in the jurisdiction
- ✓ Collective Bargaining Agreements (where the provision in question is at least as favorable for workers as relevant legal requirements)





Applicable legal requirements: example



WH-WOR-11

"Are all overtime working hours in line with legal limits?"

Check "More Info!"

Consult applicable legal requirements before answering this question. Note that overtime limits may be calculated in different ways (yearly, monthly, weekly, daily, etc.). Answer Yes only if ALL applicable overtime limits are in line with legal requirements.

If there are no applicable legal limits on the amount of overtime that can be performed, answer No applicable legal requirements.

If there are applicable legal requirements in your country, select: Yes No

If there are no applicable legal requirements in your country, select:

No applicable legal requirements





No applicable legal requirements

If there are no applicable legal requirements, but you want information on your facility's relevant policy included in the report...

- ✓ Select "No applicable legal requirements"
- ✓ Add information to "facility comments" explaining why you want to include the policy and the question number
- Attach the relevant facility policy to the question on the AH platform



Tip: check with your customers to see if there is any specific information they want to see included in the report. Follow the instructions above if the information they desire is linked to a question where there are no applicable legal requirements for your facility.





The Law Overlay

What is it?



The Law Overlay helps facilities interpret legal questions and gives guidance on how to answer them.

The Law Overlay is...

- ✓ Accessible when filling in the Tool online on an Accredited Host
- Only applicable to Step 1 in the Tool
- Currently available in Bangladesh, Indonesia, Pakistan & Vietnam
- ✓ Developed by Better Work
- ✓ For offline use, facilities have access to the law guidance information in an Excel document (available on the SLCP Helpdesk)







CAF v1.6 update: Answer new wage data questions correctly

Wage levels: In some countries, wage levels are legally defined (Grade 1, Grade 2, etc. or skilled, semi-skilled). Where not legally defined, the facility may have their own wage grids / wage scales.

Wage Data Lowest

Facilities should answer questions in this category with the wages for workers who fall into the **lowest** wage grade / level in the facility.

Question topics include basic wages, overtime earnings, bonus earnings, and takehome pay.

Wage Data Most Representative

Facilities should answer questions in this category with the wages for workers who fall into the wage grade / level that most of the workers in the facility belong to.

Question topics include basic wages, overtime earnings, and bonus earnings.

Read the "More Info" for additional guidance.





CAF v1.6 update: Positive vs. negative phrasing in Step 1

Some questions in Step 1 have been updated to use **negative** instead of **positive** phrasing. For example, RH-FOR-2:

| RH-FOR-2 | | | Does the facility follow any of the following practices concerning prison labor? (SELECT all that apply with a "X") |
|------------|---|-------------|--|
| RH-FOR-2-1 | Prison laborers have not freely and formally consented to perform the work | <u>Info</u> | "X" to select: |
| RH-FOR-2-2 | The facility does not treat prison laborers and non-prison workers similarly (conditions of work such as wages, hours of work, health and safety, etc.) | <u>Info</u> | "X" to select: |
| RH-FOR-2-3 | There is no supervision and control by a public authority | <u>Info</u> | "X" to select: |
| RH-FOR-2-4 | None of the above | | "X" to select: |

BEFORE (positive phrasing)

(RH-FOR-2-1): Prison laborers have freely consented to perform the work

(RH-FOR-2-2): The facility treats prison laborers and non-prison workers similarly (conditions of work such as wages, hours of work, health and safety, etc.)

NOW (negative phrasing)

(RH-FOR-2-1): Prison laborers have not freely and formally consented to perform the work

(RH-FOR-2-2): The facility does not treat prison laborers and non-prison workers similarly (conditions of work such as wages, hours of work, health and safety, etc.)

This question is now asking facilities to select all the practices they are NOT doing regarding prison labor.

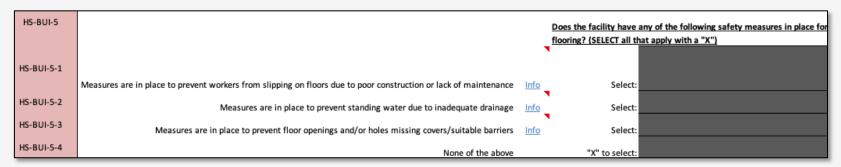




CAF v1.6 update: Positive vs. negative phrasing in Step 2 & 3

In Step 2 and 3, **positive** or **negative** phrasing is used depending on the question.

HS-BUI-5 in Step 2 is phrased positively:



WB-WAGE-124 in Step 2 is phrased **negatively**:

| WB-WAGE-124 | Is the facility failing to contribute the legally required amount for all legally required types of social | | | |
|-------------|--|-------------|---------|--|
| | insurance/social security? | <u>Info</u> | Select: | |



Be sure to read each question carefully before answering!





CAF v1.6 update: Answer option added to Trade Union questions

A new answer option is available for facilities that do not have a trade union present during the assessment period.

Example:

(WI-FOA-2): Are workers free to join a trade union of their choosing?

Yes

No

Not applicable. No union presence in the facility during assessment period.





Sunsetting CAF v1.5



When a new version of the CAF is launched on Accredited Hosts, all new assessments started from that date will be with the new version.



Following the launch of a new CAF version, facilities have six months to complete assessments started with the previous version.



Therefore, facilities have until 30 September 2024 to complete any ongoing CAF v1.5 assessments.







Question: WH-WOR-10

Working Hours

#2 misunderstood question

Are the reasons for overtime in line with legal requirements?

Common Mistake

X Facility is not clear on the applicable laws for overtime but believe they are acting in line with legal requirements, so they answer "Yes".

Do It Right

- ✓ Facility must first check legal requirements. before answering this question.
- ✓ Facility should answer "No applicable legal requirements" if there are no laws specifying reasons for overtime.
- ✓ If there are applicable legal requirements, facility should answer "Yes" or "No" depending on their facility circumstances.

More Info: Consult applicable legal requirements before answering this question. The intent of this question is to understand if overtime is worked only for reasons allowed by law.

If there are no applicable legal requirements, answer No applicable legal requirements.





Question: WH-WOR-13

Working Hours

#1 misunderstood question

Did the facility comply with legal requirements to inform and/or get permission from governmental authorities in order to work overtime?

Common Mistake

X Again, facility is not clear on the applicable laws for overtime but believe they are acting in line with legal requirements, so they answer "Yes".

Do It Right

- ✓ Facility must first check legal requirements. before answering this question.
- ✓ Facility should answer "No applicable legal requirements" if they are not legally required to inform and/or get permission in order to work overtime.
- ✓ If there are applicable legal requirements, facility should answer "Yes" or "No" depending on their facility circumstances.

More Info: Consult applicable legal requirements before answering this question. If there are no applicable legal limits, answer No applicable legal requirements. Examples of permissions from governmental authorities include authorization to work overtime and overtime waivers.



Question: HS-WOR-4

Health & Safety

Are pregnant and nursing workers protected against safety and health risks in line with legal requirements?

Common Mistake

X Facility answers "Yes" even when there were no pregnant or nursing workers present during the assessment period.

Do It Right

- If there are no pregnant or nursing workers present during the assessment period, facility should answer "Not applicable".
- Facilities should only answer "Yes" if there were pregnant or nursing workers present during the assessment period, there are applicable legal requirements, and they were followed by the facility.

More Info: Consult applicable legal requirements before answering this question. If there are no applicable legal requirements, answer No applicable legal requirements. If there were no pregnant or nursing workers present during the assessment period, answer Not applicable.





Question: RH-CHI-7.1

Recruitment & Hiring

RH-CHI-7: Does the facility have a remediation system in place for when children (those under the legal minimum working age) are found to be working in the facility?

RH-CHI-7.1: If yes, please describe the child remediation system in place:

Common Mistake

X Facility responds "Yes" to "Child remediation policy" but does not describe the system in place.

Do It Right

If the facility has a child remediation system in place, the facility must describe it in detail.

More Info: "Children" are individuals under the legal minimum working age. The intent of this question is to understand if there is some sort of remediation system (or plan) in place for situations in which "child labor" is found in the facility.

A remediation plan might cover the immediate and long-term steps to "remediate" the child labor situation (e.g., contacting the child's parents/relatives for pick-up, paying for their trip home, paying for their education, re-training Human Resources (HR) staff on age verification etc.)



Question: WB-WAGE-18

Wages & Benefits

Are overtime allowances provided/paid in line with legal requirements?

Common Mistake

X Facility answers "Yes" or "No", even when there are no applicable legal requirements.

Do It Right

- ✓ Facility must check legal requirements for overtime allowances and if there are none, answer "No applicable legal requirements".
- ✓ Even when the facility pays for overtime allowance, if there are no legal requirements they must answer with "No applicable legal requirements". In this case, if the facility wants their overtime allowance policy included in the report be sure to attach the policy and alert the Verifier in the facility comments.

More Info: For example, workers who work past a stipulated time in the evening may be due a meal and/or transportation allowance, if specified by law.

Consult applicable legal requirements before answering this question.

If there are no applicable legal requirements, answer No applicable legal requirements.





Question: WB-WAGE-62

Wages & Benefits

Lowest wage grade / level: Average monthly basic wage - male

Common Mistake

X Facility answers with the average monthly basic wage of all male workers in the facility.

Do It Right

- This question is asking for the average monthly basic wage for male workers in the lowest wage grade / level.
- ✓ Note: The lowest wage grade / level could include multiple workers or even just one worker, depending on facility circumstances.
- ✓ So, the facility should take the average calculated by 12 months of a male worker that is in the lowest wage grade.

More Info: In the lowest wage grade / level in the facility, what is the average monthly basic wage for male workers?

"Average monthly" means the average calculated by month taking a period of 12 months into account. "Basic wage" means the rate of pay for a standard work period excluding additional payments like bonuses and overtime.



🔀 Question: HS-EME-8.1

Health & Safety

Please describe the types of fire fighting equipment used and in which areas of the facility the fire fighting equipment is present:

Common Mistake

X Facility answers "Fire extinguishers in all areas".

Do It Right

✓ Facility should follow the "More Info" guidance and provide a detailed explanation, including the types and locations of fire fighting equipment.

More Info: For example, "Production area xxx: fire extinguishers"; "Warehouse xxx: automatic sprinkler system"





🔀 Question: HS-BUI-18

Health & Safety

Is there on-site vehicle traffic at the facility?

Common Mistake

X Facility has a parking area for cars on-site, so they answer "Yes".

Do It Right

- ✓ This question is asking about on-site vehicle traffic where there are workers working, not for example, a car park.
- ✓ Facilities should answer "Yes" if they determine that vehicles are operated anywhere where workers are working.
- ✓ Facilities should answer "No" if vehicles are not operated near the production area that workers are working.

More Info: On-site traffic may include cars, trucks, forklifts, golf carts, or any motorized vehicle operating on the facility work site.



Program



Question: HS-MAT-3

Health & Safety

Does the facility use portable ladders?

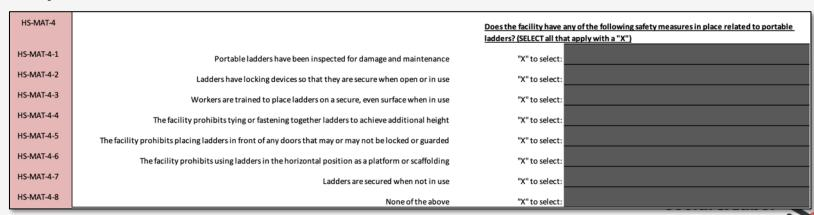
Common Mistake

X Facility has a portable ladder, but mistakenly answers "No".

Do It Right

✓ Facilities should answer "Yes" if they have a portable ladder on-site.

Questions HS-MAT-4 through HS-MAT-4-8 ask about safety measures related to portable ladders. Facilities should select the measures they have in place. If the facility has taken none of the measures listed, select "None of the above".





Question: MS-PLA-4.19

Management Systems

MS-PLA-4: Which of the following topics are included within the facility's written policies and procedures? (SELECT all that apply with a "X")

■ Raw materials sourcing

MS-PLA-4.19: Please provide a list of all written policies and procedures referencing raw materials sourcing:

Common Mistake

X Facility selects "X" Raw materials sourcing, but they do not have a policy in place on the topic.

Do It Right

- ✓ Facility should select "X" Raw materials sourcing only if they have an applicable policy.
- Examples of applicable policies are detailed in the More Info

More Info: The intent of this option selection is to understand if the facility has written policies and/or procedures in place on the topic of "raw materials sourcing", which can include identification of specific raw materials and the origin of raw materials, adherence to customer requirements on raw materials in products (e.g. cotton or metal sourced from a specific region), and adherence to laws on socially responsible sourcing which may address specific raw materials in the product.





Question: AB-WOR-1-1

Above & Beyond

Are all workers offered any of the following types of developmental programs by the facility? (SELECT all that apply with a "X"):

☐ Health Education

Common Mistake

X The facility provides internal Health & Safety training, so they select "Health Education" from the list.

Do It Right

- ✓ For this question, Health & Safety training. does not fall under a Health Education program.
- ✓ If the facility does not have any structured. developmental programs, then select "None of the above".

More Info: A health education program does NOT include first aid training or medical kits. A program that teaches female workers about good menstrual hygiene is an example of an Above and Beyond program.





Question: WB-WAGE-141

Wages & Benefits

Does the facility charge for in-kind benefits at or below cost?

Common Mistake

 X Facility does not read the More Info and mistakenly answers "No" despite providing in-kind benefits to workers at no cost.

Do It Right

✓ Because no costs are charged to workers for in-kind benefits, the facility should answer "Yes".

More Info: The intent of this question is to understand if in-kind benefits are always provided for free or at the actual cost of goods.

The idea is that facilities are not "making money" by offering in-kind benefits.

For example, if facility offers workers food on-site at the facility, but charges for the food at a cost that is above the cost incurred by the facility (meaning, the initial purchase and preparation costs), answer No.

If no costs are charged at all, answer Yes.





QUIZ



zoom

1. Filling in the Tool requires the facility to engage multiple departments and collect/review various documents.

True

2. All documents that facilities attach on the AH platform will be part of the final verified assessment report that can be shared with your business partners.

True

3. It is up to the facility to decide in which language they fill in the Data Collection Tool.

False

4. What should a facility do if there are no applicable legal requirements for a certain question, but they have a relevant policy and want it included in the report.

All the above

5. "More Info" provides valuable clarifying information and should be referenced for every applicable question.

True



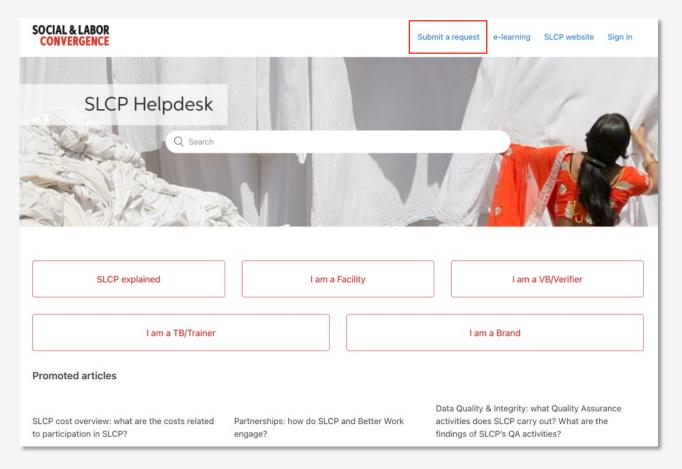


QUESTIONS?





If you are ever lost...



www.slconvergence.org/helpdesk



Ceren Karpuz



Han Nguyen



Jessica Jia



Reshma KT



Sevinc **Aktas Ilgun**



Urtty Majumder





Share your feedback!

After you leave the webinar today you will be automatically redirected to a short feedback survey.

Help us improve future trainings by sharing your open and honest feedback.

Your responses are anonymous.





THANK YOU!

